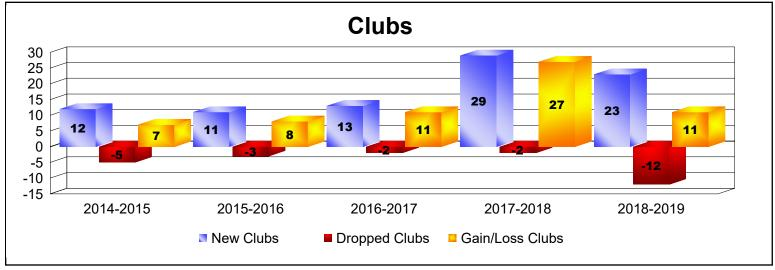
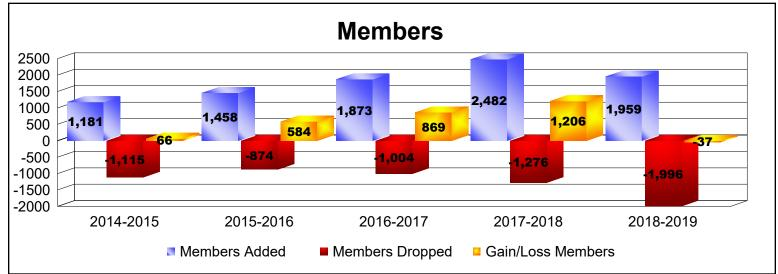
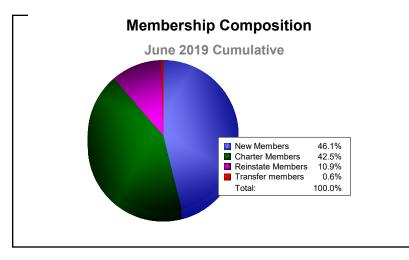
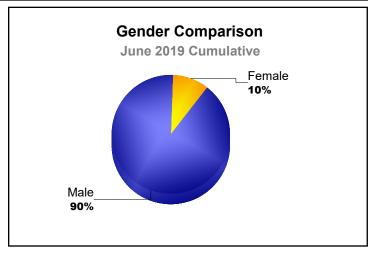
District 324A2 As of June 2019 Cumulative

Year	New Clubs	Dropped Clubs	Gain/ Loss Clubs	New Members	Charter Members	Reinstate Members	Transfer Members	Total Member Added	Total Members Dropped	Gain/ Loss Members
2014-2015	12	-5	7	693	408	45	35	1181	-1115	66
2015-2016	11	-3	8	1081	320	33	24	1458	-874	584
2016-2017	13	-2	11	1257	550	50	16	1873	-1004	869
2017-2018	29	-2	27	1663	768	29	22	2482	-1276	1206
2018-2019	23	-12	11	903	832	213	11	1959	-1996	-37
Average	18	-5	13	1119	576	74	22	1791	-1253	538









MBR0065 Page 1 of 1 10/23/2019 1:29:18PM